

# PLASTIC BOTTLES WITH A DEPOSIT

## GUIDELINES FOR DESIGNING CONTAINERS AND CONTAINER SYMBOLS

### 1 GENERAL

In order to connect a plastic bottle to the Palpa deposit-based return system, it must meet certain material, dimension and shape requirements and be reliably identifiable as a container with a deposit by reverse vending machines.

The purpose of these guidelines is to guide beverage manufacturers and beverage importers in designing the shape and layout of containers and in registering their products in the deposit-based return system.

### 2 CONTAINER SHAPE AND DIMENSIONS

The reverse vending machine identifies beverage containers returned by consumers based on the bar code on the bottle and the shape of the bottle. The bottle must be cylinder-shaped so that the reverse vending machine can rotate it if necessary in order to locate the bar code. Other bottle shapes can be accepted as part of the return system on a case-by-case basis, provided that they work in all reverse vending machine models on the market.

### Reverse vending machines place restrictions on container dimensions:

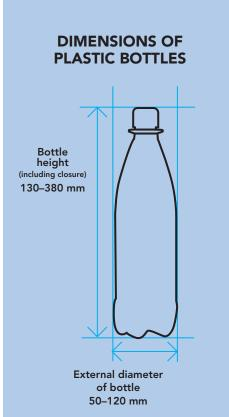
External diameter of bottle 50–120 mm Bottle height (including closure) 130–380 mm

### **CHANGES TO CONTAINERS**

Palpa must be notified of all changes made to beverage containers with a deposit.

If changes are made to the shape or dimensions (diameter, height, weight) of a container that has been approved for the deposit system, the beverage manufacturer/importer must register the product with a new bar code in the return system.





WWW.PALPA.FI 1



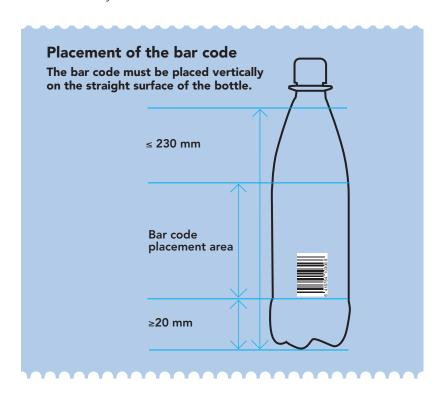
### 3 BAR CODE

Containers connected to the return system must have a bar code. The bar code can be of the type EAN-13, EAN-8, UPC-A or UPC-E. Beverage containers connected to the deposit-based return system may be sold with the bar code in question only in Finland. A bar code that has been used earlier may not be used for a beverage container with a deposit, nor can a bar code used on a beverage container with a deposit be reused on other containers. The reverse vending machine reads the bar code automatically, so special attention must be paid to the placement, size and quality of the code.

The nominal size of an EAN-13 bar code is  $37.29~\text{mm} \times 22.85~\text{mm}$  and the nominal size of an EAN-8 bar code is  $26.73~\text{mm} \times 18.23~\text{mm}$ . The minimum size of an EAN-13 bar code is  $29.83~\text{mm} \times 18.28~\text{mm}$  and that of an EAN-8 bar code is  $21.38~\text{mm} \times 14.58~\text{mm}$ . A sufficiently wide clearance area must be left at the beginning and end of the bar code in the background colour.

The bar code must be placed on the bottle vertically (in the "ladder rung" position), so that the bars are horizontal. The bar code must be placed on the straight surface of the bottle at a height between 20 mm and 230 mm when measured from the bottom of the container.

In order for a product to be accepted as part of the return system, it must be accepted by all reverse vending machine models on the market. The beverage manufacturer/importer is responsible for ensuring that the bar code of all product batches released for sale is identifiable by the machines.



2





WWW.PALPA.FI



### **4 DEPOSIT SYMBOLS**

The consumer identifies a deposit-based container on the deposit symbol. The smallest permissible size for the symbol is  $11 \text{ mm} \times 8 \text{ mm}$  and its colouring can be adapted to the other colours of the container. A solid-colour background and high contrast make it easier to find the symbol on the container.

The value of the deposit is determined by the decree on beverage containers. The value of deposits for plastic bottles is  $\leq 0.10$ ,  $\leq 0.20$  or  $\leq 0.40$  depending on the volume of the product.

• 0.35 l or less	€0.10	
<ul> <li>more than 0.35 I and less than 1 I</li> </ul>	€0.20	
• 1.0 l or more	€0.40	


### **5 MATERIAL SYMBOL**

Plastic bottles and/or their labels must have symbols indicating the container material. The minimum size of the material symbol is  $6 \text{ mm} \times 5 \text{ mm}$ .

# Minimum size of deposit symbol 11 mm 8 mm 0,10 € Points 0,20 € Points 0,40 € Minimum size of material symbol 6 mm 5 mm 1 PET

### **6 MATERIAL SPECIFICATION**


### Clear PET bottle



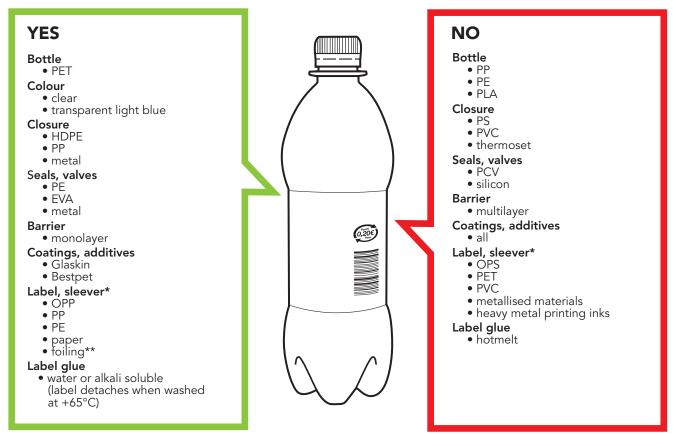
- \*If sleever label cover used
- ≤ 40% of bottle surface area transparent bottle recycling fee
- > 40% of bottle surface area coloured bottle recycling fee



### Coloured PET bottle




### Clear PET bottle containing metal parts



- \* If sleever label cover used
  - ≤ 40% of bottle surface area transparent bottle recycling fee
  - > 40% of bottle surface area coloured bottle recycling fee
- \*\* Metallised materials ≤15% of total label surface area



### Coloured PET bottle containing metal parts



\* Metallisation ≤15% of total label surface area

### 7 OTHER RELATED INSTRUCTIONS

- Joining the deposit-based return system (general guidelines)
- Price list
- Instructions for sending sample containers

Deposit and material symbols can be downloaded at

https://www.palpa.fi/ materials/materialbank/ #plastic-bottle